
Canon World Papercraft Buildings of the World Series Italy Colosseum (section 1)

© D-Japan, Inc.

Canon World Papercraft Mini-book

Buildings of the World Series Italy Colosseum

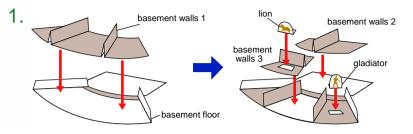
The Colosseum was built in the days of ancient Rome as a facility for competitions and entertainment. It was a huge building, about 50 meters (165 feet) tall and 500 meters (1650 feet) in circumference. The word "Colosseum" comes from the Latin word colosseus, meaning "huge" or "colossal." It is said that the Colosseum was sometimes filled with water brought from a lake and used to stage mock naval battles.

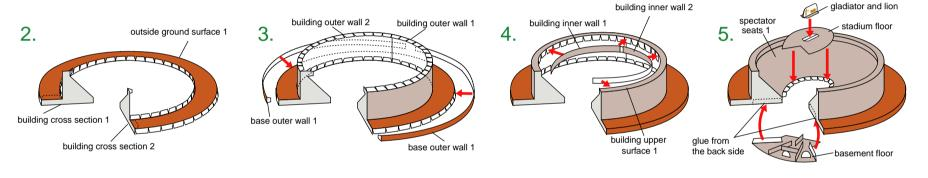


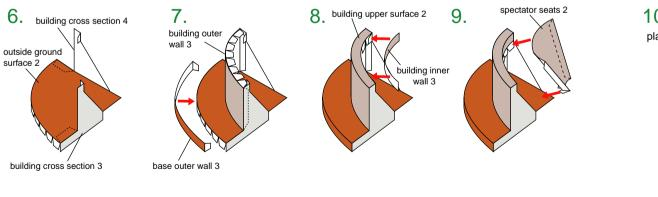
*Cut out the card above and save it. You can collect the cards from each of the Papercraft projects to make your own mini-book!

★ Directions

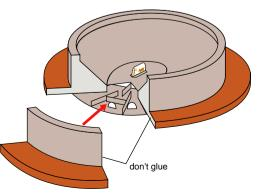
Print out Page 1 through Page 5. Cut out all the parts, fold along the mountain and valley fold lines, and glue together as shown in the figures.



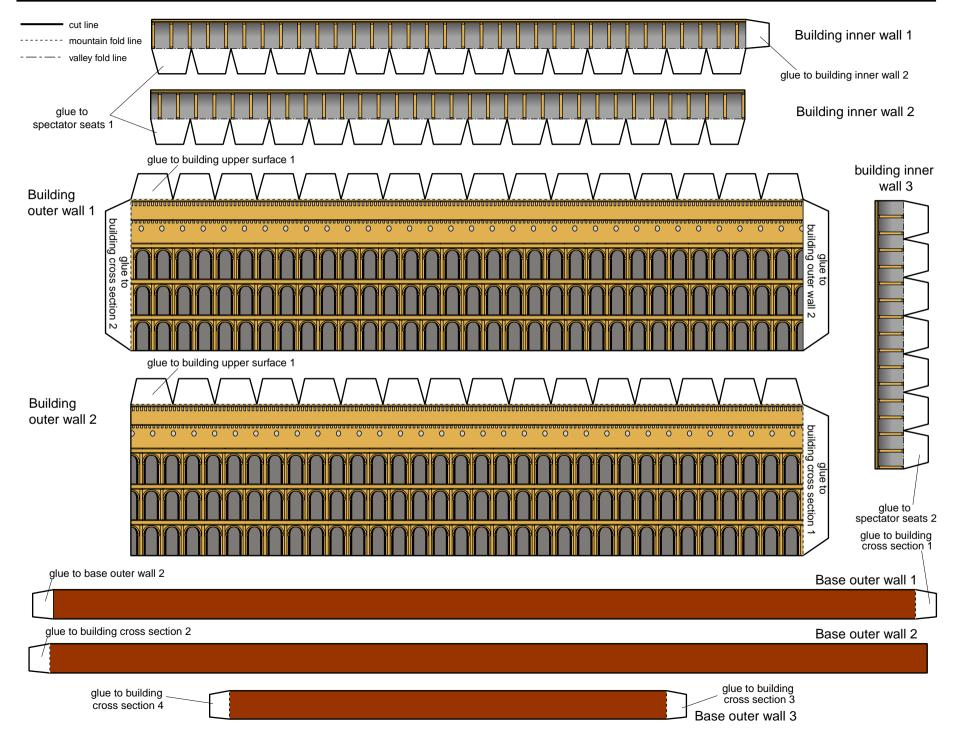




10. Finished model place the piece completed in step 9 in position as shown.

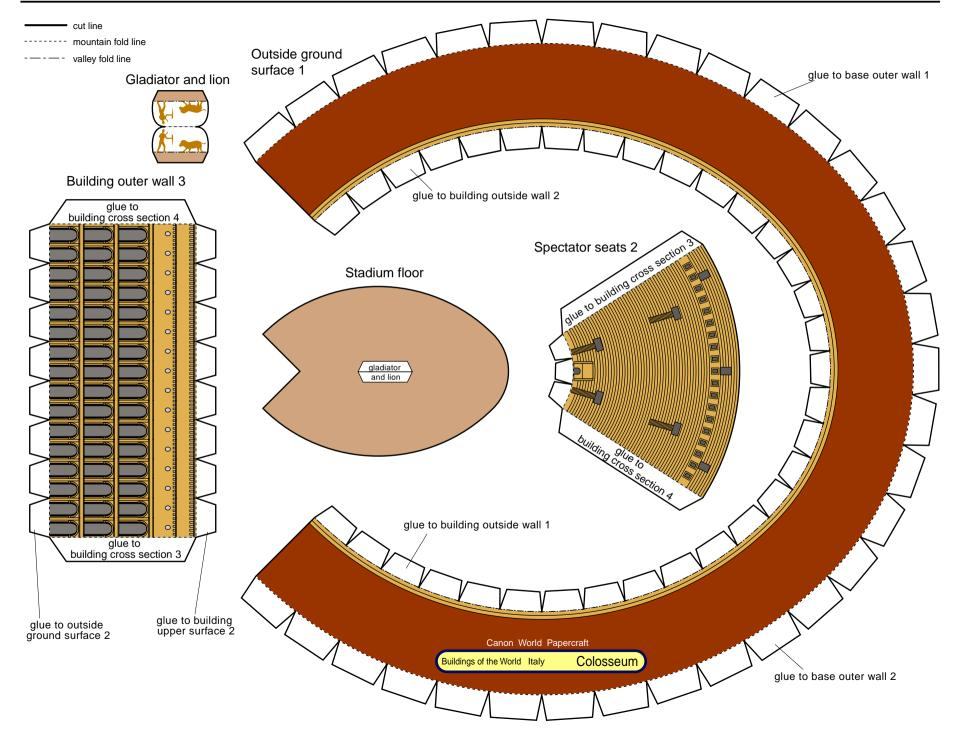


Canon World Papercraft Buildings of the World Series Italy Colosseum (section 2)

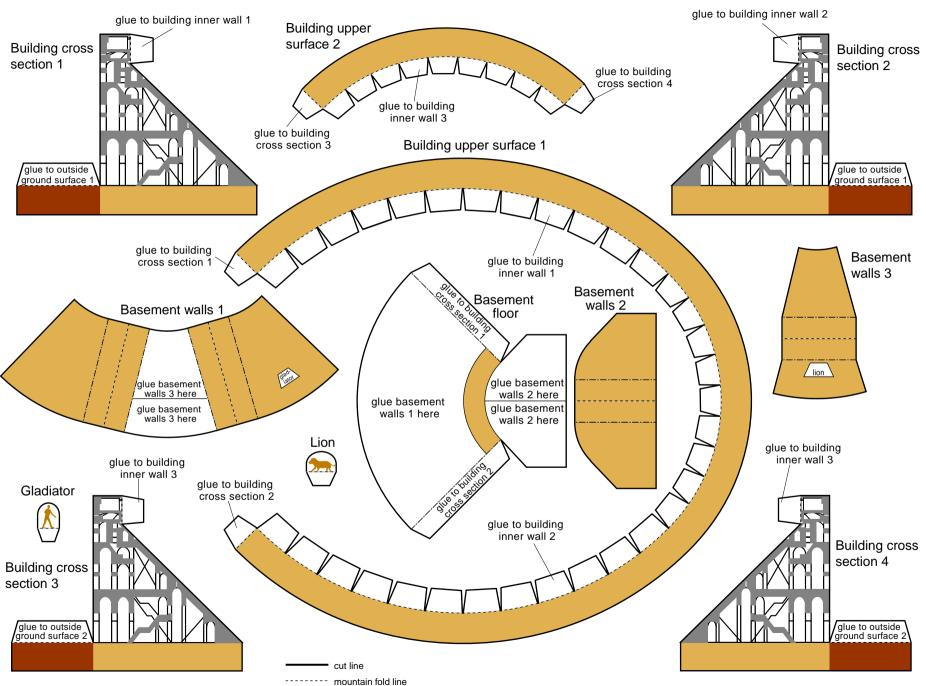


Canon World Papercraft Buildings of the World Series Italy Colosseum (section 3)

© D·Japan, Inc.



Canon World Papercraft Buildings of the World Series Italy Colosseum (section 4) © D-Japan, Inc.



Canon World Papercraft Buildings of the World Series Italy Colosseum (section 5)



